

DMS-20PC-0/1/2/8-DCM

Self-Powered, Positive Input LED Display, DC Voltage Monitors



Ord

FEATURES

- Self-powered, only two connections required
- +4.50-19.99Vdc, +8.0-50.0Vdc, +30.0-199.9Vdc and +30-264Vdc models
- Ideal replacements for analog panel meters
- Ultra-low power consumption (8mA typ.)
- 0.37"/9.4mm high, red or blue, LED displays
- Subminiature 1.38" x 0.88" x 1.0" packages
- Super reliable, epoxy-encapsulated, construction

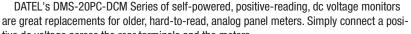
Functional Specifications

Input

input	
Voltage Range: ①	
DMS-20PC-0-DCM	+4.50 to +19.99Vdc
DMS-20PC-1-DCM	+8.0 to +50.0Vdc
DMS-20PC-2-DCM	+30 to +264Vdc
DMS-20PC-8-DCM	+30.0 to +199.9Vdc
Current Consumption:	
DMS-20PC-0/1-DCM	13mA (max.)
DMS-20PC-2/8-DCM	7mA (max.)
Performance	
Sampling Rate	2.5 readings/second
Resolution:	-
DMS-20PC-0-DCM	±0.01V
DMS-20PC-1/8-DCM	±0.1V
DMS-20PC-2-DCM	±1V
Accuracy @ +25°C:	
DMS-20PC-0-DCM	$\pm 0.01V$ (typ.), $\pm 0.03V$ (max.)
DMS-20PC-1/8-DCM	$\pm 0.1 V(typ.), \pm 0.2 V(max.)$
DMS-20PC-2-DCM	$\pm 1V(typ.), \pm 2V (max.)$
Mechanical	
Dimensions	1.38" x 0.88" x 1.00"
Display Type	3 & 31/2 digit, LED, 0.37"/9.4mm
Weight	1 ounce (28 grams)
Case Material	Polycarbonate
6-32 screw torque	6-8 in-lb (0.7 – 0.9N-m)
Environmental	
Operating Temperature	–25 to +60°C
Storage Temperature	-40 to +75°C
Humidity (Non-condensing)	0 to 95%

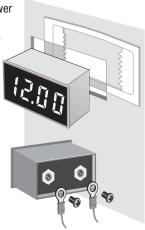
① Operation and accuracy at inputs above or below these ranges are not specified.





tive dc voltage across the rear terminals and the meters are fully operational — no additional components or power supplies are required! The large, 0.37"/9.4mm, LED displays can be easily read from 15 feet away. Four versions are available: +4.50-19.99Vdc (0.01V resolution), +8.0-50.0Vdc (0.1V resolution), +30.0-199.9Vdc (0.1V resolution) and +30-264Vdc (1V resolution). Built-in reverse polarity protection assures simple, trouble-free installation.

All DMS-20PC-DCM's employ a high-resolution, 31/2 digit A/D converter and precision metal-film resistors to achieve outstanding performance over an operating temperature range of -25 to +60°C. A rugged, epoxyencapsulated, polycarbonate case provides excellent protection against moisture, shock and vibration. The DMS-20PC-DCM's are designed to fit the same panel cutout as DATEL's popular DMS-20PC-X-LM ac-line voltage monitors



Typical panel mount installation and suggested wiring (user supplied).

Ordering Information	
DMS-20PC-0-DCM-C DMS-20PC-0-DCM-B-C DMS-20PC-0-DCM-G-C DMS-20PC-1-DCM-C DMS-20PC-1-DCM-C DMS-20PC-1-DCM-G-C DMS-20PC-2-DCM-C DMS-20PC-8-DCM-C DMS-20-CP DMS-BZL3-C DMS-BZL4-C	+4.50 to +19.99V dc red LED voltage monitor +4.50 to +19.99V blue LED dc voltage monitor +4.50 to +19.99V green LED dc voltage monitor +8.0 to +50.0V red LED dc voltage monitor +8.0 to +50.0V green LED dc voltage monitor +8.0 to +50.0V green LED dc voltage monitor +30 to +264V dc voltage monitor +30.0 to +199.9V dc voltage monitor Panel cutout punch Panel mount bezel assembly Panel mount bezel with sealing gasket

Brass screws (6-32 thread) and a panel-mount retaining clip are supplied with each meter

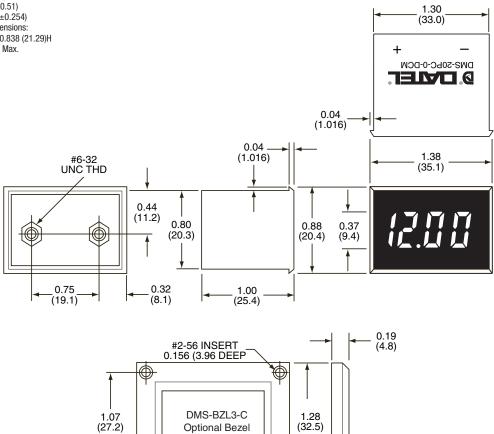


DMS-20PC-0/1/2/8-DCM

Self-Powered, Positive Input LED **Display, DC Voltage Monitors**

MECHANICAL SPECIFICATIONS

Dimensions in inches (millimeters) 2 PL Dec ±0.02 (±0.51) Tolerances: 3 PL Dec ±0.010 (±0.254) Recommended panel cutout dimensions: $1.336~(33.93) W \times 0.838~(21.29) H$ Internal corner radii 0.032 (0.81) Max.



Optional Bezel

1.63 (41.4)

1.83 (46.5)

(32.5)

0.10

(2.5)

 \oplus

 \odot

0.10

(2.5)

Murata Power Solutions, Inc. 11 Cabot Boulevard, Mansfield, MA 02048-1151 U.S.A. ISO 9001 and 14001 REGISTERED

DATEL

Murata Power Solutions, Inc. makes no representation that the use of its products in the circuits described herein, or the use of other technical information contained herein, will not infringe upon existing or future patent rights. The descriptions contained herein do not imply the granting of licenses to make, use, or sell equipment constructed in accordance therewith. Specifications are subject to change without notice. © 2012 Murata Power Solutions, Inc.

www.murata-ps.com/support

MPM_DMS_20PC_0/1/2/8_DCM.E05 Page 2 of 2