

GBU6A - GBU6M Bridge Rectifiers

Features

- Glass passivated junction
- Surge overload rating: 175 amperes peak
- Reliable low cost construction utilizing molded plastic technique.
- Ideal for printed circuit board.
- UL certified, UL # E326243.

~ -	
GBU	

September 2011

Symbol	Parameter	Value						Units
Symbol		6A	6B	6D	6G	6J	6K	6M
V _{RRM}	Maximum Repetitive Reverse Voltage	50 100 200 400 600 800 1000		1000	V			
V _{RMS}	Maximum RMS Bridge Input Voltage	35 70 140 280 420 560 700		700	V			
V _R	DC Reverse Voltage (Rated V _R) 50 100 200 400 600		600	600 800		V		
I _{F(AV)}	Average Recitified Forward Current, @ $T_A = 100^{\circ}C$	6.0				А		
I _{FSM}	Non-Repetitive Peak Forward Surge Current 8.3ms Single Half-Sine-Wave	175			А			
T _{STG}	Storage Temperature Range	-55 to +150		°C				
ТJ	Operating Junction Temperature	nction Temperature -55 to +150			°C			

Absolute Maximum Ratings * T_A = 25°C unless otherwise noted

* These ratings are limiting values above which the serviceability of any semiconductor device may be impaired.

Thermal Characteristics

Symbol	Parameter	Value	Units	
PD	Power Dissipation	12	W	
R_{\thetaJA}	Thermal Resistance, Junction to Ambient,* per leg	18.6	°C/W	
$R_{ ext{ heta}JL}$	Thermal Resistance, Junction to Lead,** per leg	3.1	°C/W	

* Device mounted on PCB with 0.5 x 0.5" (12 x 12 mm).

**Device mounted on AI plate with 2.6 x 1.4" x 0.06" (6,5 x 3.5 x 0.15 cm).

Electrical Characteristics $T_A = 25$ °C unless otherwise noted

Symbol	Parameter	Value	Units		
V _F	Forward Voltage, per element @ 6.0A	1.0	V		
I _R	Reverse Current, per element @ Rated V _R $T_A = 25^{\circ}C$	5.0	μΑ		
	$T_A = 125^{\circ}C$	500	μΑ		
	I ² t Rating for Fusing t < 8.35ms	127	A ² s		

Typical Performance Characteristics

Figure 1. Forward Current Derating Curve

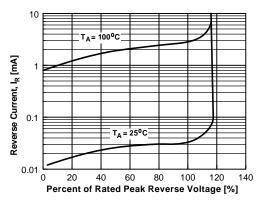


Figure 3. Reverse Current vs Reverse Voltage

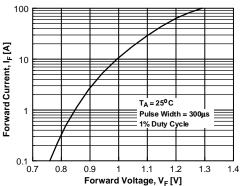


Figure 2. Forward Voltage Characteristics

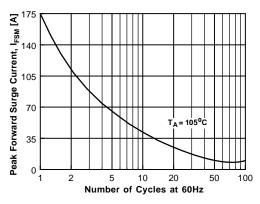
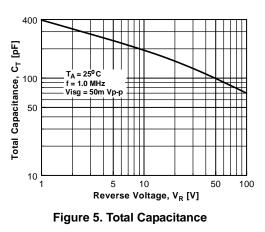


Figure 4. Non-Repetitive Surge Current



FAIRCHILD

SEMICONDUCTOR

TRADEMARKS

The following includes registered and unregistered trademarks and service marks, owned by Fairchild Semiconductor and/or its global subsidiaries, and is not intended to be an exhaustive list of all such trademarks.

2Cool™ AccuPower™ Auto-SPM™ AX-CAP™* BitSiC® Build it Now™ CorePI US™ CorePOWER™ CROSSVOLT™ CTL™ Current Transfer Logic™ **DEUXPEED**[®] Dual Cool™ EcoSPARK[®] EfficientMax™ ESBC™ F® Fairchild® Fairchild Semiconductor® FACT Quiet Series™ FACT FAST® FastvCore™ FETBench™ FlashWriter®*

F-PFS™ FRFET® Global Power ResourceSM Green FPS™ Green FPS™ e-Series™ Gmax™ GTO™ IntelliMAX™ ISOPLANAR™ Making Small Speakers Sound Louder and Better™ MegaBuck™ MICROCOUPLER™ MicroFET™ MicroPak™ MicroPak2™ MillerDrive™ MotionMax™ Motion-SPM™ mWSaver™ OptoHiT™ **OPTOLOGIC[®] OPTOPLANAR[®]** R

FPS™

PowerTrench® PowerXS™ Programmable Active Droop™ OFFT QS™ Quiet Series™ RapidConfigure™ Saving our world, 1mW/W/kW at a time™ SignalWise™ SmartMax™ SMART START™ SPM® STEALTH™ SuperFET[®] SuperSOT™-3 SuperSOT™-6 SuperSOT™-8 SupreMOS[®] SyncFET™ Sync-Lock™ SYSTEM GENERAL®*

PDP SPM™

Power-SPM™

TinyBoost™ TinyBoost™ TinyLogic® TINYOPTO™ TinyCPTO™ TinyPOwer™ TinyPWM™ TinyPWI™ TinyPWI™ TinyPWI™ TinyPUT™ TinyPUT

The Power Franchise®

μ

UHC[®] Ultra FRFET™ UniFET™ VCX™ VisualMax™ VoltagePlus™ XS™

* Trademarks of System General Corporation, used under license by Fairchild Semiconductor.

DISCLAIMER

FAIRCHILD SEMICONDUCTOR RESERVES THE RIGHT TO MAKE CHANGES WITHOUT FURTHER NOTICE TO ANY PRODUCTS HEREIN TO IMPROVE RELIABILITY, FUNCTION, OR DESIGN. FAIRCHILD DOES NOT ASSUME ANY LIABILITY ARISING OUT OF THE APPLICATION OR USE OF ANY PRODUCT OR CIRCUIT DESCRIBED HEREIN; NEITHER DOES IT CONVEY ANY LICENSE UNDER ITS PATENT RIGHTS, NOR THE RIGHTS OF OTHERS. THESE SPECIFICATIONS DO NOT EXPAND THE TERMS OF FAIRCHILD'S WORLDWIDE TERMS AND CONDITIONS, SPECIFICALLY THE WARRANTY THEREIN, WHICH COVERS THESE PRODUCTS.

LIFE SUPPORT POLICY

FAIRCHILD'S PRODUCTS ARE NOT AUTHORIZED FOR USE AS CRITICAL COMPONENTS IN LIFE SUPPORT DEVICES OR SYSTEMS WITHOUT THE EXPRESS WRITTEN APPROVAL OF FAIRCHILD SEMICONDUCTOR CORPORATION.

As used herein:

- Life support devices or systems are devices or systems which, (a) are intended for surgical implant into the body or (b) support or sustain life, and (c) whose failure to perform when properly used in accordance with instructions for use provided in the labeling, can be reasonably expected to result in a significant injury of the user.
- A critical component in any component of a life support, device, or system whose failure to perform can be reasonably expected to cause the failure of the life support device or system, or to affect its safety or effectiveness.

ANTI-COUNTERFEITING POLICY

Fairchild Semiconductor Corporation's Anti-Counterfeiting Policy. Fairchild's Anti-Counterfeiting Policy is also stated on our external website, www.fairchildsemi.com, under Sales Support.

Counterfeiting of semiconductor parts is a growing problem in the industry. All manufacturers of semiconductor products are experiencing counterfeiting of their parts. Customers who inadvertently purchase counterfeit parts experience many problems such as loss of brand reputation, substandard performance, failed applications, and increased cost of production and manufacturing delays. Fairchild is taking strong measures to protect ourselves and our customers from the proliferation of counterfeit parts. Fairchild strongly encourages customers to purchase Fairchild parts either directly from Fairchild or from Authorized Fairchild Distributors who are listed by country on our web page cited above. Products customers buy either from Fairchild directly or from Authorized Fairchild Distributors who are full traceability, meet Fairchild's quality standards for handling and storage and provide access to Fairchild's full range of up-to-date technical and product information. Fairchild and our Authorized Distributors will stand behind all warranties and will appropriately address any warranty issues that may arise. Fairchild will not provide any warranty coverage or other assistance for parts bought from Unauthorized Sources. Fairchild is committed to combat this global problem and encourage our customers to do their part in stopping this practice by buying direct or from authorized distributors.

PRODUCT STATUS DEFINITIONS

Datasheet Identification	Product Status	Definition
Advance Information	Formative / In Design	Datasheet contains the design specifications for product development. Specifications may change in any manner without notice.
Preliminary	First Production	Datasheet contains preliminary data; supplementary data will be published at a later date. Fairchild Semiconductor reserves the right to make changes at any time without notice to improve design.
No Identification Needed	Full Production	Datasheet contains final specifications. Fairchild Semiconductor reserves the right to make changes at any time without notice to improve the design.
Obsolete	Not In Production	Datasheet contains specifications on a product that is discontinued by Fairchild Semiconductor. The datasheet is for reference information only.
		Rev. 157

www.fairchildsemi.com